

-

# Pioneering the freight forwarding industry

#SupplyTrust

Kintetsu World Express SINGAPORE Multimode Transportation

### Content

- Multimode Transportation Overview
- Types of Truck available
- Individual Destinations (Cost, TAT, ETC)
- Q&A



Malaysia

Thailand

### **KWE MULTIMODE TRANSPORTATION OVERVIEW**

ORIGIN ≻Consolidation By Air Mode ≻Pallet Build Up ≻ Loose CROSS DOCK **OPS HUB** ► Bonded / Non Bonded Arrangement ≻Un-stuffing ➢ Break Bulk ➤ Storage Truck Arrangement ≻ Custom Clearance in SG **DESTINATION** 

Cambodia

Laos

ORIGIN

- ➢ Consolidation By Sea Mode ≻ FCL
- > LCL

China



### Types of truck available in KWE Singapore

#### 1 ton / 3 ton Box truck



5 ton / 17 FT Box truck



#### 14FT/24FT Box truck



Length: 3m (10 ft) Width: 1.72m Height: 1.66m Tonnage: <0.85 ton Length: 4.25m (14 ft ) Width: 2.13m Height: 1.8m Tonnage: <2.6 ton

Length: 5.5m (17 ft) Width: 2.35m Height: 1.8m Tonnage: <0.85 ton

Length: 4m (14 ft) Width: 1.8m Height: 2m Tonnage: <2.5 ton Length: 7.5m (24 ft ) Width: 2.35m Height: 3.63m Inner Cabin Height: 2.36m Capacity: <9 ton

#### POINTS TO TAKE NOTE

Not only is the size of the vehicle important, do also take note of the *weight* of the items. If the items are too heavy, they cannot be loaded onto the vehicle as this may damage the suspension of the lorries. Certain loading areas have a height limit and so the larger vehicles may not be able to fit into the area. Do take note of the height clearance for your pick up and drop off point so that we can plan for the appropriate lorry to pick up your items



### Types of truck available in KWE Singapore

#### 20FT/ 40FT Side Curtain truck



20FT/ 40FT Side Box truck



Length: 5.88m (20 ft) Width: 2.35m Height: 2.385m Tonnage: <8 ton Length: 12.35m (40 ft) Width: 2.35m Height: 2.385m Tonnage: <18ton

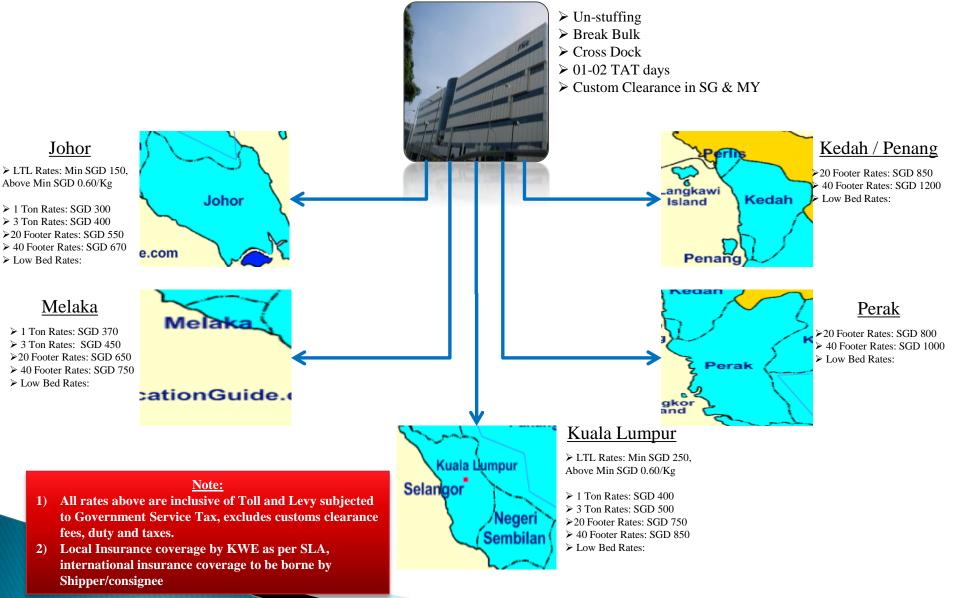
Length: 5.88m (20 ft) Width: 2.35m Height: 2.385m Tonnage: <8 ton Length: 12.35m (40 ft) Width: 2.35m Height: 2.385m Tonnage: <18ton



Low Bed Multi axle trailer – Max 50 ton, 10 axle Independent wheel suspension (Air Ride)



### **KWE CHANGI SOUTH TO MALAYSIA**



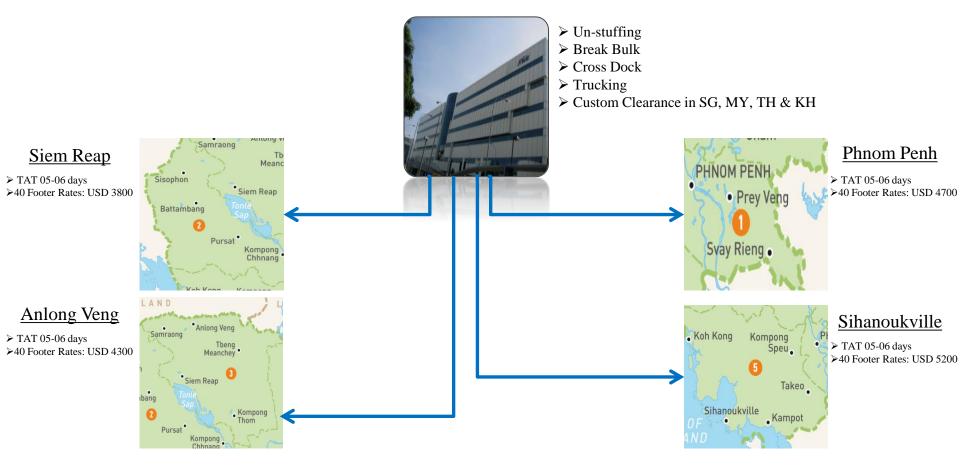
Global Logistics Partner

# **KWE CHANGI SOUTH TO THAILAND**





# **KWE CHANGI SOUTH TO CAMBODIA**

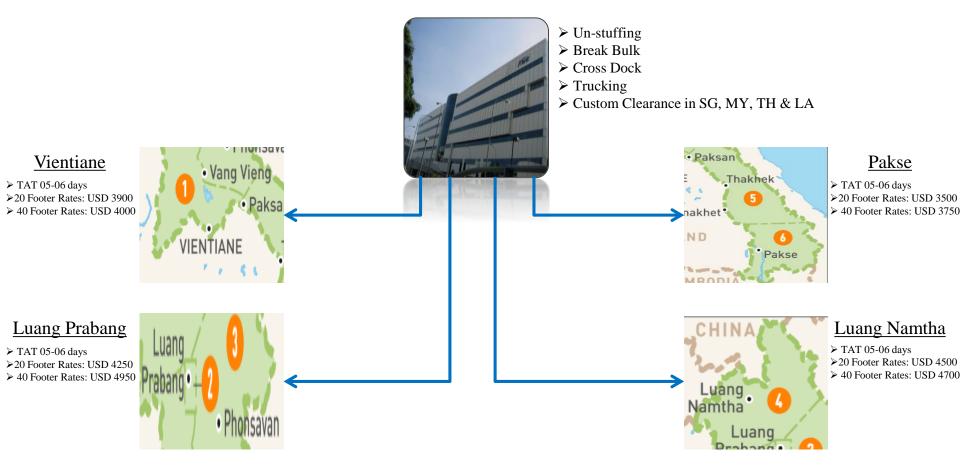


#### Note:

- 1) All rates above are inclusive of Toll and Levy subjected to Government Service Tax, excludes customs clearance fees, duty and taxes.
- 2) Local Insurance coverage by KWE as per SLA, international insurance coverage to be borne by Shipper/consignee



# **KWE CHANGI SOUTH TO LAOS**

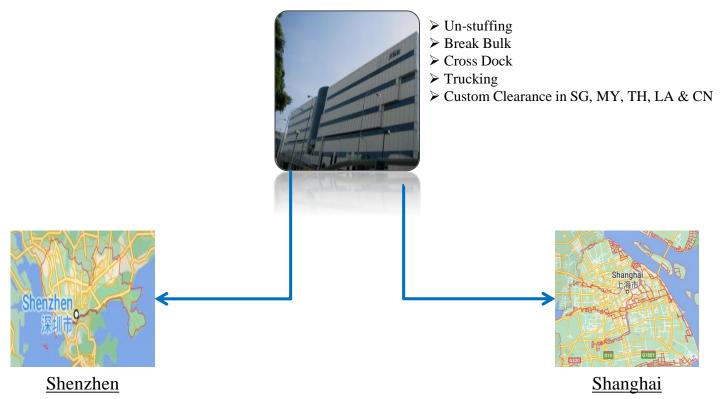


#### Note:

- 1) All rates above are inclusive of Toll and Levy subjected to Government Service Tax, excludes customs clearance fees, duty and taxes.
- 2) Local Insurance coverage by KWE as per SLA, international insurance coverage to be borne by Shipper/consignee



### **KWE CHANGI SOUTH TO CHINA**



➤ TAT 08-09 days➤40 Footer Rates: USD 9150

TAT 07-08 days40 Footer Rates: USD 7900

### Note:

- 1) All rates above are inclusive of Toll and Levy subjected to Government Service Tax, excludes customs clearance fees, duty and taxes.
- 2) Local Insurance coverage by KWE as per SLA, international insurance coverage to be borne by Shipper/consignee



