

-

Pioneering the freight forwarding industry

#SupplyTrust

Kintetsu World Express SINGAPORE Multimode Transportation

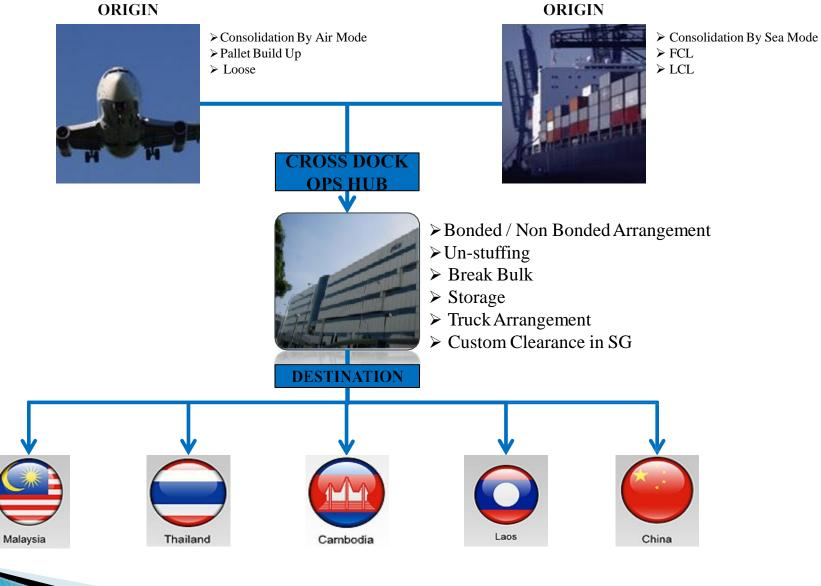
Content

- Multimode Transportation Overview
- Types of Truck available
- Individual Destinations (Mode, TAT, ETC)
- Q&A



KWE MULTIMODE TRANSPORTATION OVERVIEW

ORIGIN





Types of truck available in KWE Singapore

1 ton / 3 ton Box truck



5 ton / 17 FT Box truck



14FT/24FT Box truck



Length: 3m (10 ft) Width: 1.72m Height: 1.66m Tonnage: <0.85 ton Length: 4.25m (14 ft) Width: 2.13m Height: 1.8m Tonnage: <2.6 ton

Length: 5.5m (17 ft) Width: 2.35m Height: 1.8m Tonnage: <0.85 ton

Length: 4m (14 ft) Width: 1.8m Height: 2m Tonnage: <2.5 ton Length: 7.5m (24 ft) Width: 2.35m Height: 3.63m Inner Cabin Height: 2.36m Capacity: <9 ton

POINTS TO TAKE NOTE

Not only is the size of the vehicle important, do also take note of the *weight* of the items. If the items are too heavy, they cannot be loaded onto the vehicle as this may damage the suspension of the lorries. Certain loading areas have a height limit and so the larger vehicles may not be able to fit into the area. Do take note of the height clearance for your pick up and drop off point so that we can plan for the appropriate lorry to pick up your items



Types of truck available in KWE Singapore

20FT/40FT Side Curtain truck



20FT/40FT Side Box truck



Length: 5.88m (20 ft) Width: 2.35m Height: 2.385m Tonnage: <8 ton Length: 12.35m (40 ft) Width: 2.35m Height: 2.385m Tonnage: <18ton

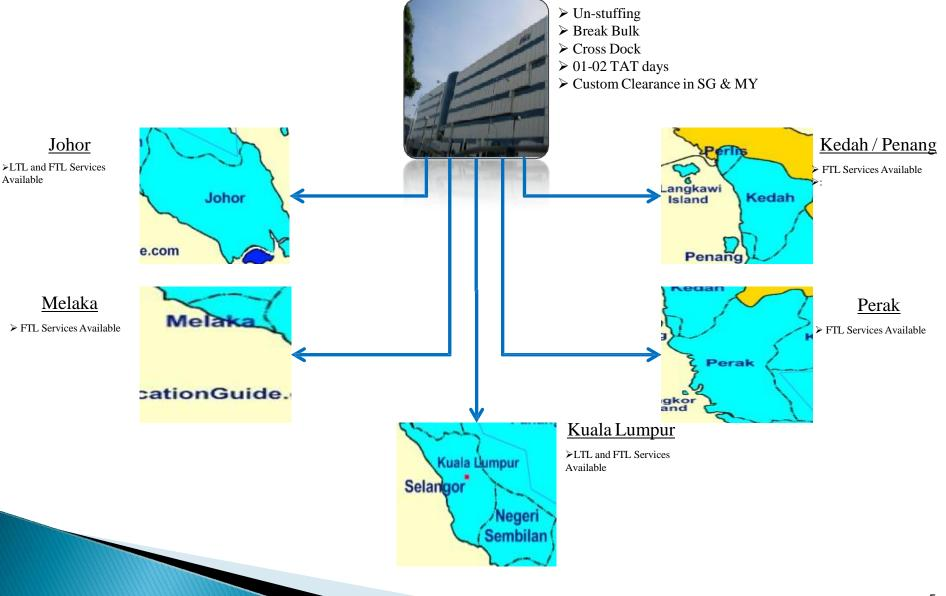
Length: 5.88m (20 ft) Width: 2.35m Height: 2.385m Tonnage: <8 ton Length: 12.35m (40 ft) Width: 2.35m Height: 2.385m Tonnage: <18ton



Low Bed Multi axle trailer – Max 50 ton, 10 axle Independent wheel suspension (Air Ride)



KWE CHANGI SOUTH TO MALAYSIA



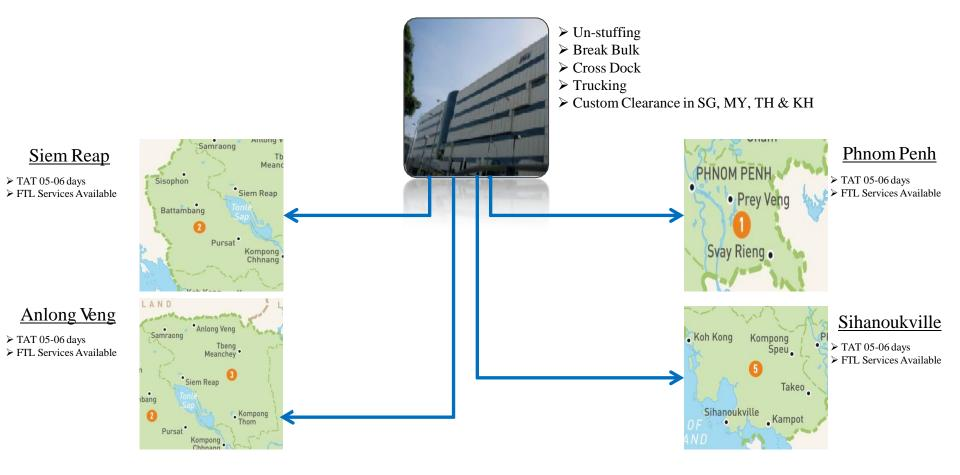


KWE CHANGI SOUTH TO THAILAND



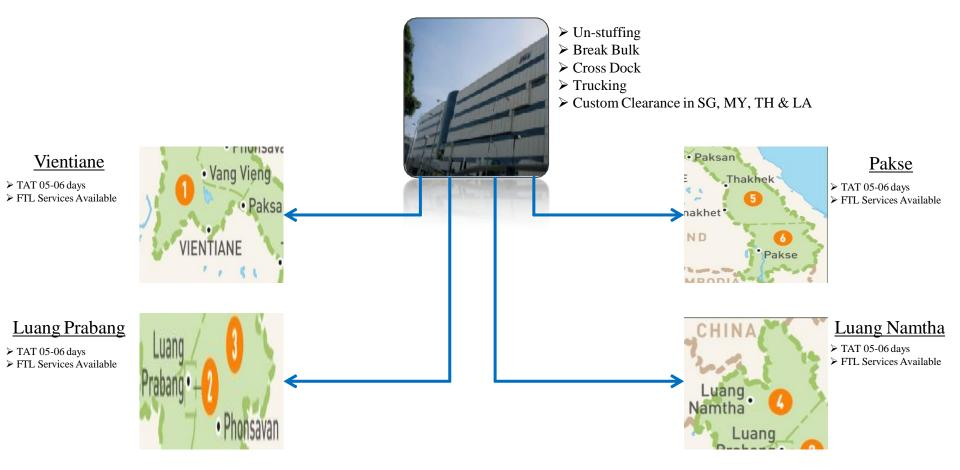


KWE CHANGI SOUTH TO CAMBODIA



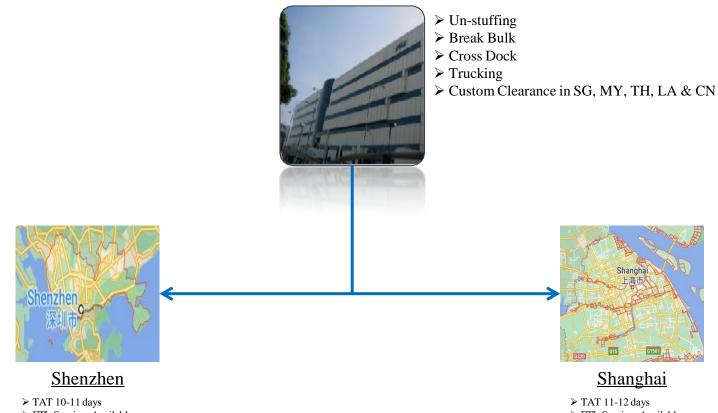


KWE CHANGI SOUTH TO LAOS





KWE CHANGI SOUTH TO CHINA



> FTL Services Available

> FTL Services Available



